



# Heat transfer of liquid drops subject to fragmentation

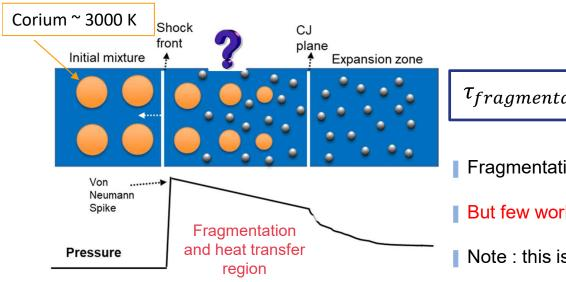
<u>Linkai WEI</u><sup>1,2</sup>, Renaud MEIGNEN¹ and Nicolas RIMBERT²

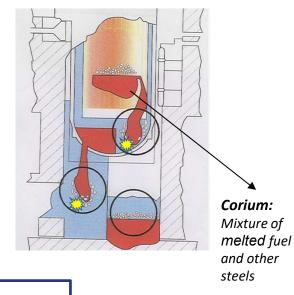
1 IRSN PSN-RES/SAM 2 University of Lorraine / LEMTA



### **Context: Steam Explosion in Nuclear Power Plants**

- Steam Explosion?
- Analog to a detonation process
  - => Due to fast release of heat from melt to the coolant during the fragmentation process





 $\tau_{fragmentation} \sim \tau_{cooling}$ 

- Fragmentation has been recently addressed with DNS
- But few works on the associated heat transfer
- Note: this issue is problematic in many other processes

#### **Context: status**

Complex process involving strong heat transfer during fragmentation:

■ Characteristic space scale < 100 µm

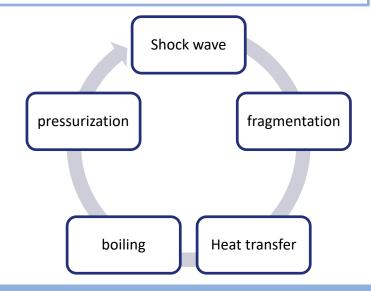
time scale ~ 1 ms.

Experiments cannot give enough details of such process in small time/space scale

Direct Numerical Simulation (DNS) to improve understanding and modeling

**EXPLO**: module of **MC3D** CFD software (developed by IRSN)

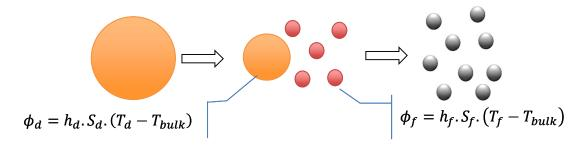
- Robust with acceptable results
- But seeking for a new model in better agreement with the most recent DNS studies.
- In particular the link between heat transfer and fragmentation



**IRSN** 

# **Current modeling of heat transfer with fragmentation in**





Scheme of the modeling for the fragmentation of liquid drops and heat transfer

- Simple decoupling between fragmentation and heat transfer
  - fragmentation: reduction of diameter from large drops to smaller ones
  - heat transfer =  $\sum$  individual heat transfers of each drop and fragment
- Fragmentation and heat transfers behave independently

Does it represent reality? — DNS Is it possible to improve modeling in MC3D based on DNS results?

#### **Approach**

- Validation against classical correlation for non deformable spheres
- Analysis of simulations results
  - 1. dynamic aspect : drop **deformation** and **fragmentation**:
    - verification against available data
  - 2. thermal aspect : heat transfer characteristics during deformation/fragmentation:
    - -analysis of the "decoupling" hypothesis
    - -understand impact of fragmentation and related heat transfer mechanism

# **Basilisk: Open-source PDE solver on adaptive Cartesian meshes**



#### Equations solved in this study:

- ➤ Incompressible:  $\nabla \cdot \boldsymbol{U} = 0$
- > Two phases by VOF method (color function f):  $\frac{\partial f}{\partial t} + \nabla \cdot (f \mathbf{U}) = 0$
- > NS equation  $\rho \frac{\partial \boldsymbol{u}}{\partial t} + \rho \nabla \cdot \boldsymbol{u} \boldsymbol{u} = -\nabla P + \nabla \cdot \mu [\nabla \boldsymbol{u} + (\nabla \boldsymbol{u})^T] + \sigma k \boldsymbol{n} \delta_{\boldsymbol{s}}$
- ► Temperature advection and diffusion:  $(\rho C_p) \frac{\partial T}{\partial t} + (\rho C_p) U \cdot \nabla T = \nabla \cdot (\lambda \nabla T)$

#### Physical properties in our simulation

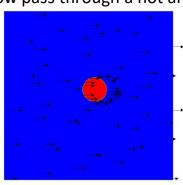
$$\begin{split} &\frac{1}{\lambda} = \frac{f}{\lambda_{drop}} + \frac{1-f}{\lambda_{liq}} \\ &\rho = f \cdot \rho_{drop} + (1-f) \cdot \rho_{liq} \\ &\mu = f \cdot \mu_{drop} + (1-f) \cdot \mu_{liq} \\ &\rho C_p = f \cdot \left(\rho C_p\right)_{drop} + (1-f) \left(\rho C_p\right)_{liq} \end{split}$$

#### More information:

- Automatic mesh refinement:
- Preliminary investigations:
  - Temperature = simple scalar with no physical effect (no influence on the flow dynamics)
     NO solidification, NO boiling
  - Constant physical properties in each phase

## Validation of model against classical correlation

Cold flow pass through a hot and fixed sphere



#### Geometry

- ightharpoonup D = 4.e-3m
- ➤ L=7D

#### Initial condition

$$\succ V_{liq} = U_0$$
.,  $V_{drop} = 0$ .

$$\succ$$
  $T_{liq} = 0$ .,  $T_{drop} = T_0$ .

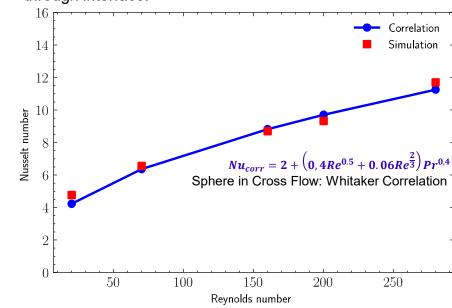
#### Boundary condition

$$ightharpoonup$$
 Left:  $U_x = U_0; T = 0.;$ 

$$ightharpoonup$$
 Right:  $P = 0$ .;  $\frac{\partial T}{\partial x} = 0$ .;

Side: sliding and adiabatic wall

The Nusselt number is calculated by integrating the heat flux through interface.



Nusselt number (under steady state) calculated from the numerical 3D-simulations and classical correlation, Prandtl number=1

The temperature and position of the sphere are reset, after each iteration.

## DNS using Basilisk software: heat transfer of a fragmenting drop

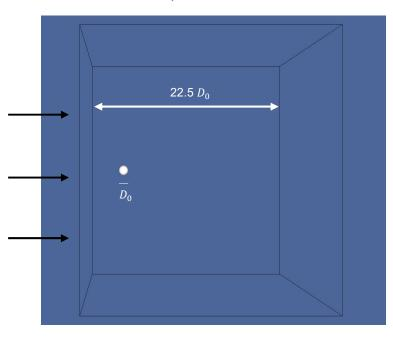
- Characteristic time scale: ~ ms
- Characteristic space scale: << mm



## 2-phase simulation : No boiling – no solidification

- Initial condition
  - Liquid: uniform V, a low & homogenous T
  - Drop: at rest with a high & homogenous T
- Boundary condition:
  - Walls: sliding and adiabatic
  - Inlet: fixed V and fixed low T; Outlet: free flow

Initial and boundary conditions



Investigated We = 2.5 to 1280

#### Main number

 Weber Numbers: ratio of disruptive hydrodynamic forces to the stabilizing surface tension force

$$We = \frac{\rho_L U_0^2 D_0}{\sigma}$$

- Ranger & Nicholls (RN) time: characteristic time scale for fragmentation, from experimental observation


$$t_{RN} = \sqrt{\frac{\rho_D}{\rho_L}} \frac{D_0}{U_0} \qquad t^* = \frac{t}{t_{RN}}$$

$$\tau_{fragmentation} \sim t_{RN}$$

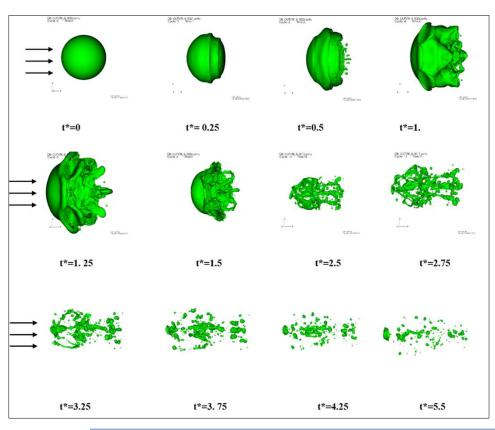
$$\tau_{cooling} \sim ?t_{RN}$$

# **Dynamic aspect: drop deformation and fragmentation**

Simulations of Hadj-Achour experiments with drops of **Field's metal** into water

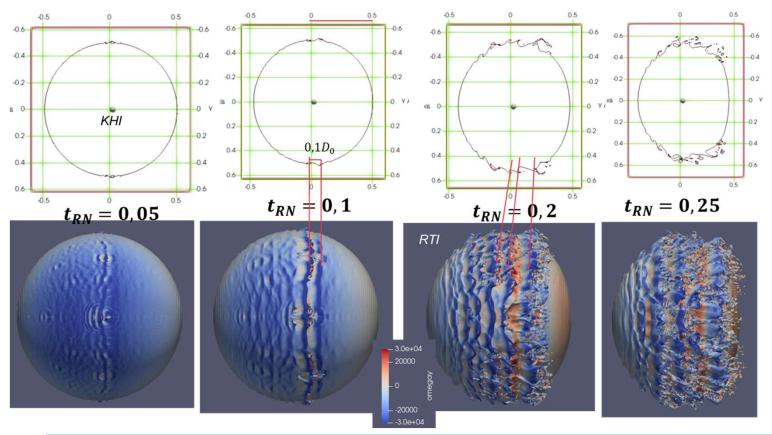


## We=160: deformation – entrainment of melt into drop center – fragmentation

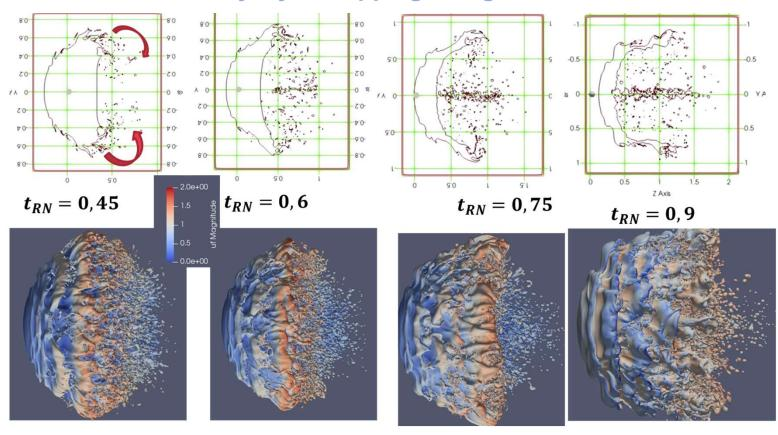


- Tangential instability, Kelvin Helmholtz instability => rapidly destabilized
- Formation of jets => towards the mixture center => fragmentation
- Important melt entrainment => formation of a local mixture  $(0.5~2.t_{RN})$  => local-interaction zone

# We=1280: KHI + stripping at boundary layer



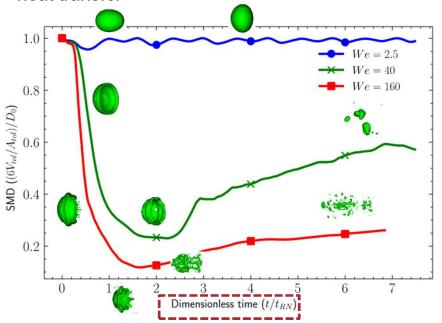
# We=1280: boundary layer stripping + fragmentation



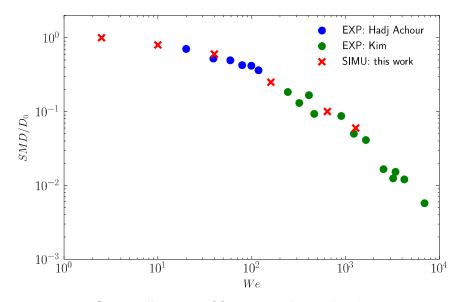


## Sauter mean diameter (SMD)

- Sauter mean diameter (SMD):  $SMD = \frac{6 \sum_{i} V_{i}}{\sum_{i} A_{i}}$
- Important parameter for CMFD modeling to compute heat transfer



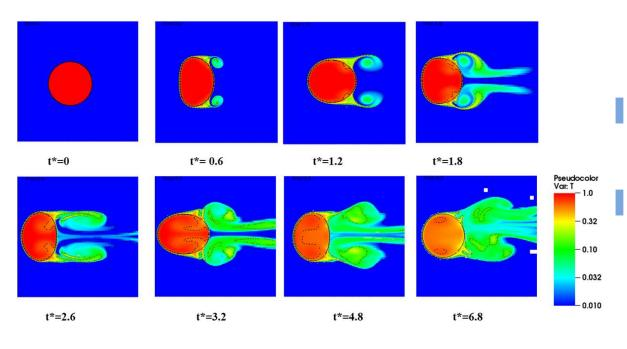
Variation of Sauter Mean Diameter (dimensionless)



Sauter diameter of fragments (SMD / D0) as a function of the Weber number

⇒ Good agreement with experiment (considering uncertainties in the measurements)

## **Heat transfer with the presence of oscillations (We < 6)**



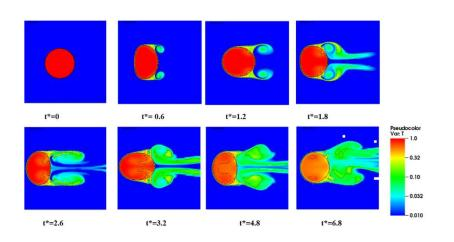
We = 2.5: Temperature field (zoomed axial cut). The solid line represents the drop-liquid interface.

$$t^* = \frac{t}{t_{RN}}$$

- Movement of internal thermal boundary layer from the back to the center of drop
- Mixing => quite homogenous temperature inside the drop

Note on solidification modeling: unlikely to form a thick crust

## **Heat transfer inside with presence of oscillations (We < 6)**



#### From the drop side:

Average temperature:  $\overline{T} = \frac{\sum_{i} V_{i} f_{i} T_{i}}{V_{tot}}$ 

Total energy of drop:  $E = \rho_D C_p V_{tot} \overline{T}$ 

Heat flux through interface:  $\Phi = \frac{dE}{dt}$ 

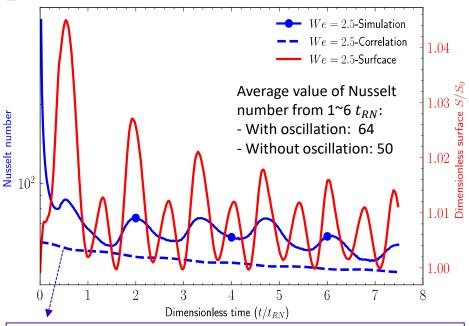
#### From the fluid side

Average HT coefficient:  $h = \frac{\Phi}{s \cdot (\overline{T} - T_{inlet})}$ 

Average Nusselt number:  $Nu = \frac{hD}{\lambda_L}$ 

$$D = D_0$$

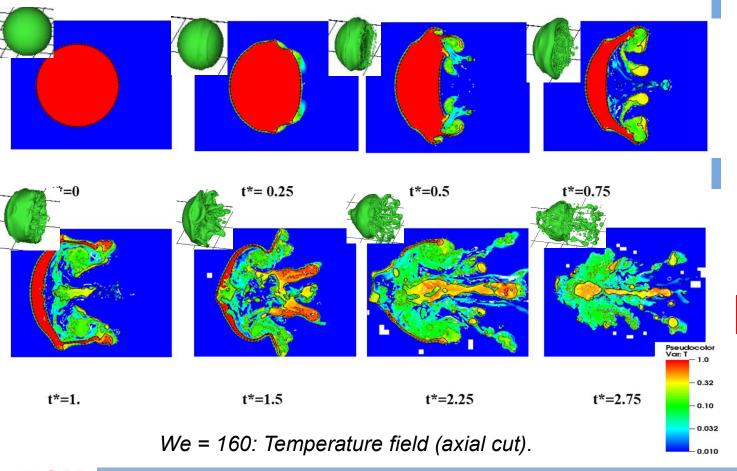
## Average Nusselt number



For a non-deformable sphere:  $Nu_{corr}=2+\left(0,4Re^{0.5}+0.06Re^{\frac{2}{3}}\right)Pr^{0.4}$ 

Heat transfer are enhanced by 28%, due to interface area increasing, agitation and turbulence mixing

#### **Heat transfer characteristics for we=160**



Existence of interaction zone mixing the fragment and coolant with quite homogenous conditions

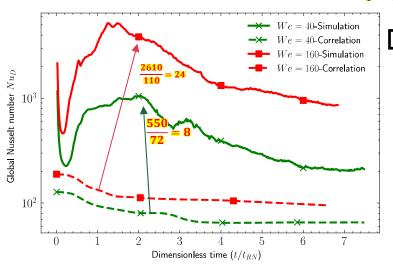
Different from L-G cases: fragments swept away

Decoupling of fragmentation-cooling?

## Impact of fragmentation on the heat transfer

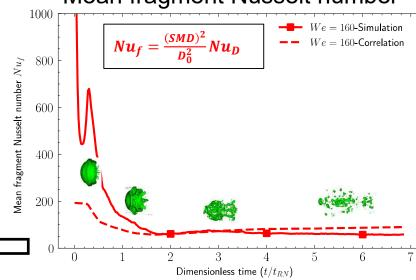
Global Nusselt number

$$h = \frac{\Phi}{\mathbf{S_0} \cdot (\overline{T} - T_{inlet})}; Nu = \frac{h \mathbf{D_0}}{\lambda_L}$$



Heat transfer with fragmentation are much enhanced

Mean fragment Nusselt number

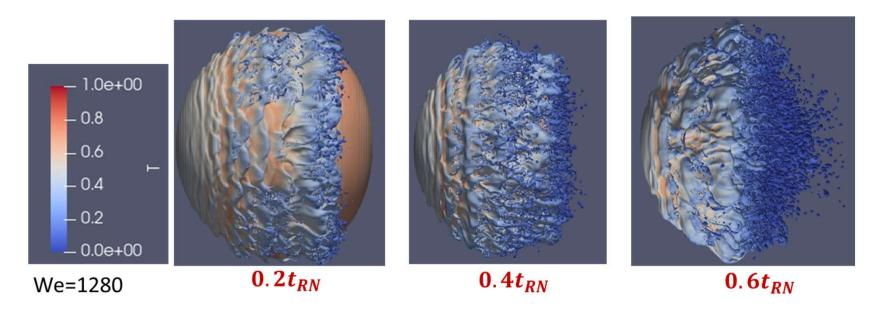


The decoupling fragmentation-cooling

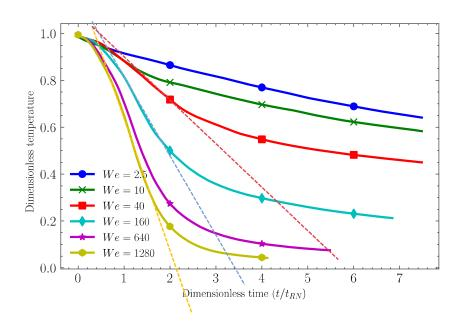
- valid only after the highly transient phase
- globally under-estimate the heat transfer.

## Impact of fragmentation on the heat transfer

- Cooling occurs rapidly on the surface at high We
- Generating cooled fragments (=> effect of solidification)



#### Impact of fragmentation on the heat transfer



melt mean temperature (dimensionless)

- Characteristic time for cooling is not scaling with  $t_{RN}$  (in contrast with fragmentation)
- Cooling is comparatively more rapid at high Weber numbers
- Solidification should happen more rapidly at high Weber numbers

#### **Conclusion & perspective**

A DNS approach is employed to better understand the process of heat transfer of a liquid drop being fragmented in another liquid. Investigated cases at We = 2.5 to 1280

#### Main results:

- Effect of drop oscillation:
  - noticeable enhancement of HT due to strong mixing
- Existence of local interaction zone, in both mechanical and thermal aspect
  - assumption of decoupling fragmentation-heat transfer to be revisited
- Cooling time scale decreases faster than fragmentation time scale => impact of solidification should limit fragmentation at high We

#### Perspective

- Comparison between the DNS simulation and MC3D results
- Adaptation of the MC3D model

Thanks for your attention

